State Budget Cyclesand Processes

Shelby Kerns

Executive Director, NASBO skerns@nasbo.org



Morgan Scarboro

Vice President, MultiState mscarboro@multistate.us







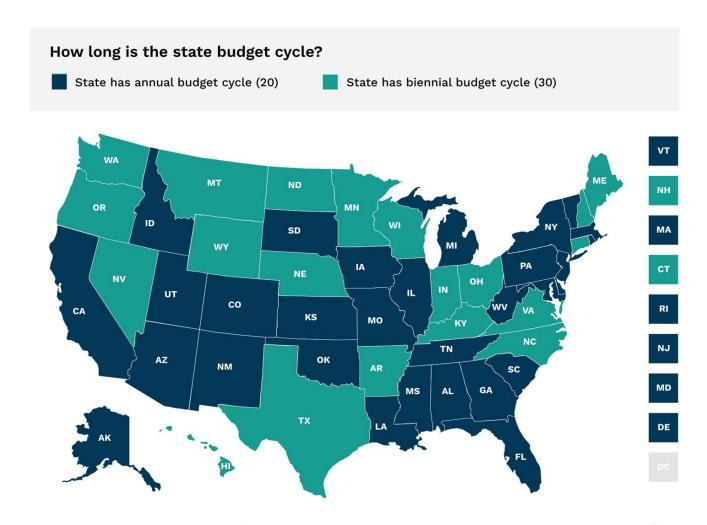
"When you've seen one state, you've seen one state" – everyone, always





State Budget Calendars

Some states budget on an annual basis, while other states budget for two years at a time.





46 states begin on July 1st



JULY

BUDGETCALENDAR

1 state begins September 1st

Texas

2 states begin on October 1st

Alabama & Michigan

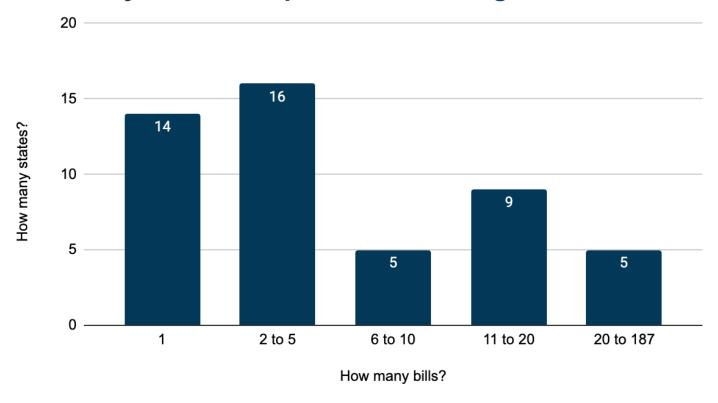
1 state begins on April 1st

New York



Is the budget just one giant bill?

How many bills make up the enacted budget?



Variation in State Revenue Forecasting

Figure 3. How States Develop Revenue Forecasts

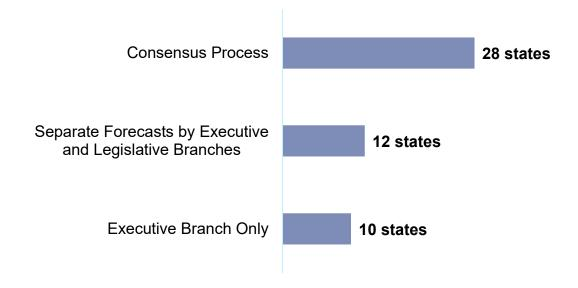
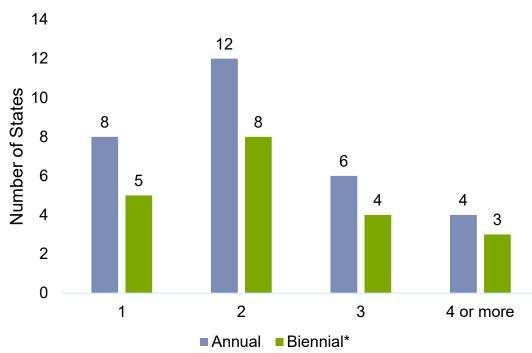


Figure 4. How Often States Release
Official Revenue Estimates During
Fiscal Year



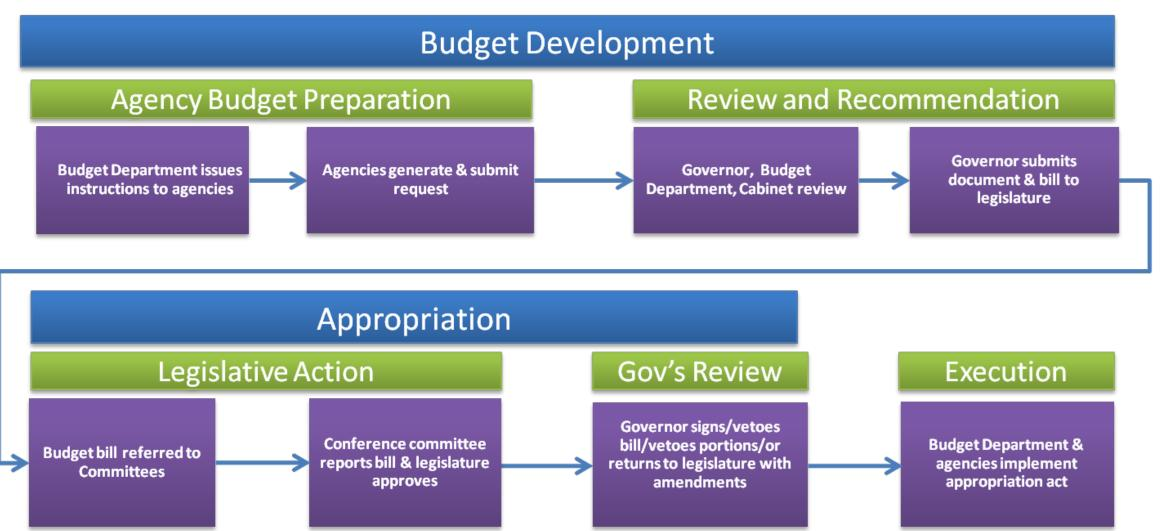
^{*} Some biennial states release revenue estimates less frequently in the first year of biennium; figures reported above apply to second year of biennium for those states.

Budget Process





Budget Process Overview





Working in States

- Learn the process in the state
- Learn the players in the state
- Pay attention early the budget process is longer than it seems!
- Where can I find more information?
 - Budget Process
 - Executive Branch
 - Legislative Branch



When Budgeting Goes Sideways: Morgan's Favorite Examples









Morgan's Advice: Look out for these notoriously tricky states...

- New York
 - Many steps in the process, unique timeline
- Minnesota
 - Omnibus bills negotiated largely in private
- The Kentucky tax surprise

Current Budget Conditions

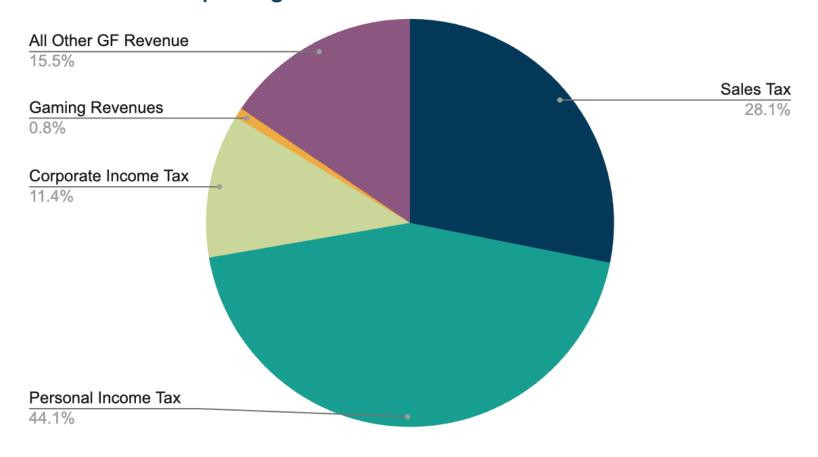




Revenue Sources in the General Fund (%)

Fiscal 2022 \$1,184 Billion

What makes up the general fund?

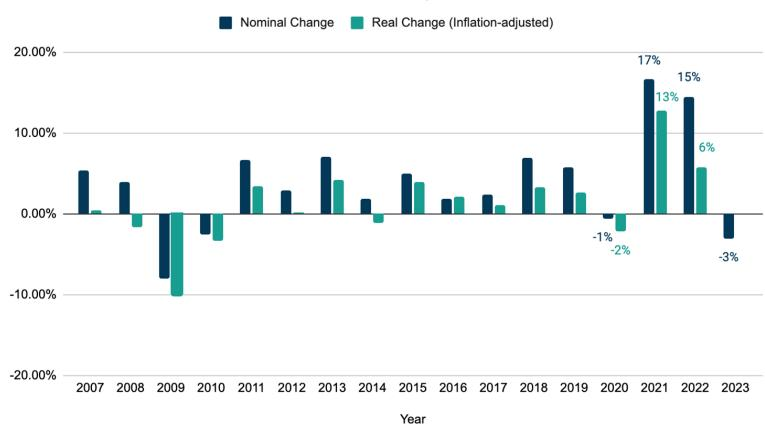






Annual General Fund Revenue Percentage Changes Fiscal 2007 to Fiscal 2023

How Much Does General Fund Revenue Vary?



Note: Fiscal 2023 figure is based on states' enacted budget forecasts. More recent collections data suggest that revenue will come in higher than original budget projections.

Source: NASBO Fiscal Survey of States



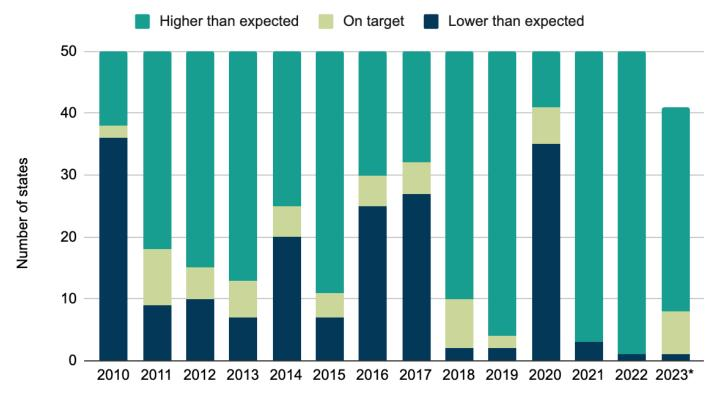




General Fund Revenue Collections

General Fund Revenue Collections Compared To Original Budget Projections (By Fiscal Year)

Revenue Collections vs. Original Budget Projections



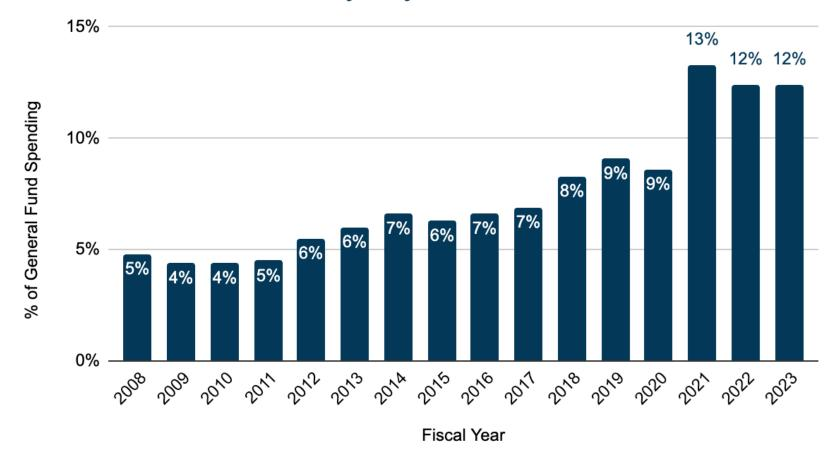
^{*} Fiscal 2023 is ongoing; figures are subject to change, and not all states were able to report this early in the fiscal year. Source: NASBO Fiscal Survey of States





State Rainy Day Funds

How well funded are Rainy Day Funds?







State Total Balances



* in billions — % of General Fund Spending



More information?

Visit our websites: www.multistate.us www.nasbo.org

Email us: mscarboro@multistate.us

skerns@nasbo.org

