

Mapping policy developments in the EU: strategies, tools and resources



Rapidly expanding users base

Reference point for influential media outlets, including:



Institutions & socio-economic stakeholders across sectors, including:







• Public Affairs Communities







Academia & Civil Society









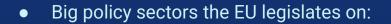
EU institutions and leadership



EU policy agenda



Overall regulatory focus



- Energy
- Transport
- Environment
- Agriculture
- Industry
- Digital
- Pharma
- Trade etc.
- Compared to previous term, recalibration of priorities => from climate to simplification and industrial competitiveness







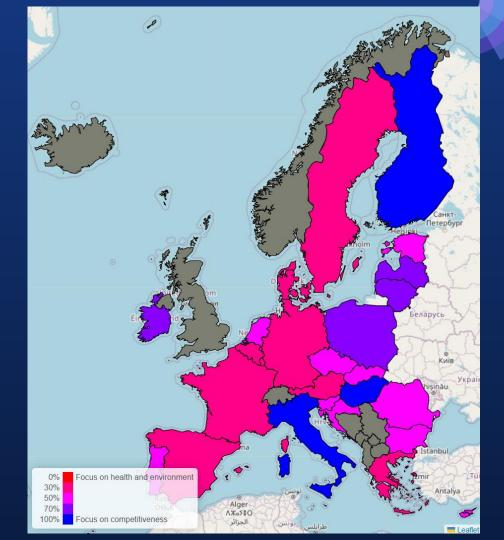
• Commission proposals rarely remain unchanged => important to assess the level of support in the EP and Council

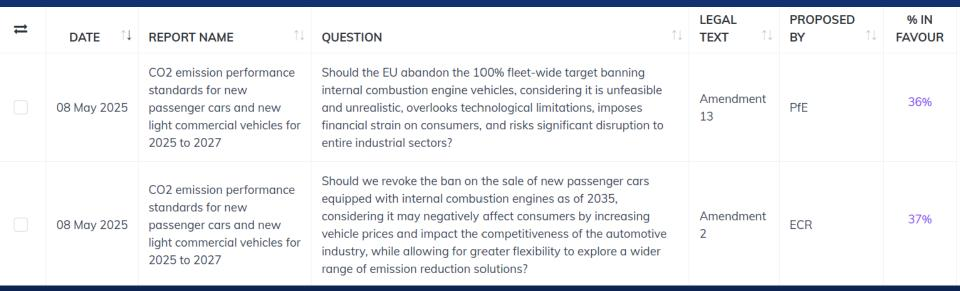
...how? Through our analysis of amendments, statements, votes



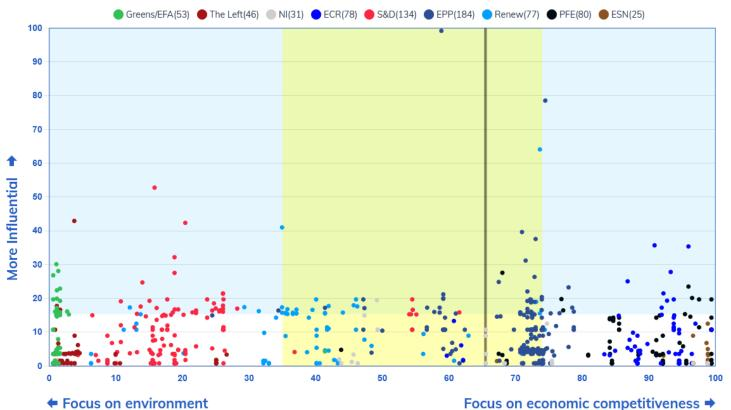
Governments' positions on <u>chemicals regulation</u>

CEE countries often oppose the more environmentally-ambitious agendas of North-Western Europeans





MEP positions on <u>road transport environmental policy</u>



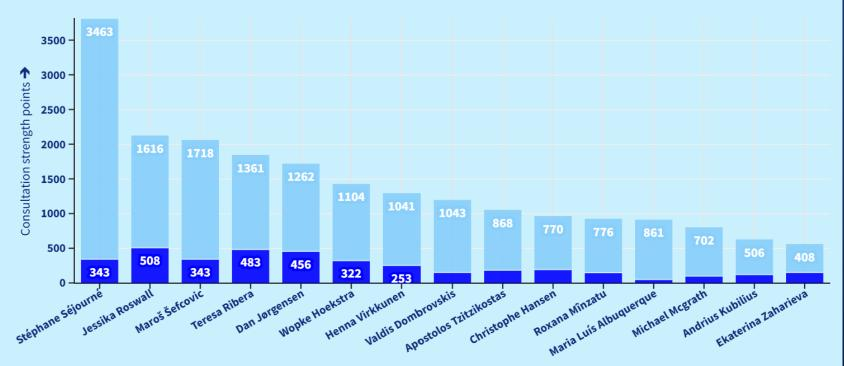


Measuring engagement

Consultation strength of cabinet members meeting with socio-economic stakeholders, Commissioners included

The score is based on the number of meetings declared by cabinet members and size of the organisations met (e.g. measured in terms of their staff presence in Brussels)

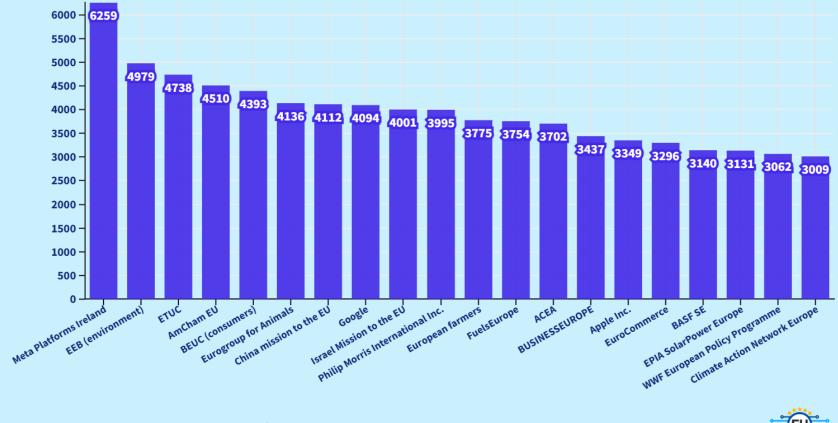
🗧 Commissioners 📒 Cabinet



Source: meetings declared by European Commission representatives between 01-Dec-2024 and 10-Apr-2025

Campaign strength of socio-economic stakeholders engaging MEPs across all policy areas

The score is based on the number of meetings declared by MEPs and optimisation criteria (e.g. diversification of MEPs, groups)



Note: Based on over 27 000 declared meetings from July 2024 to 11 April 2025

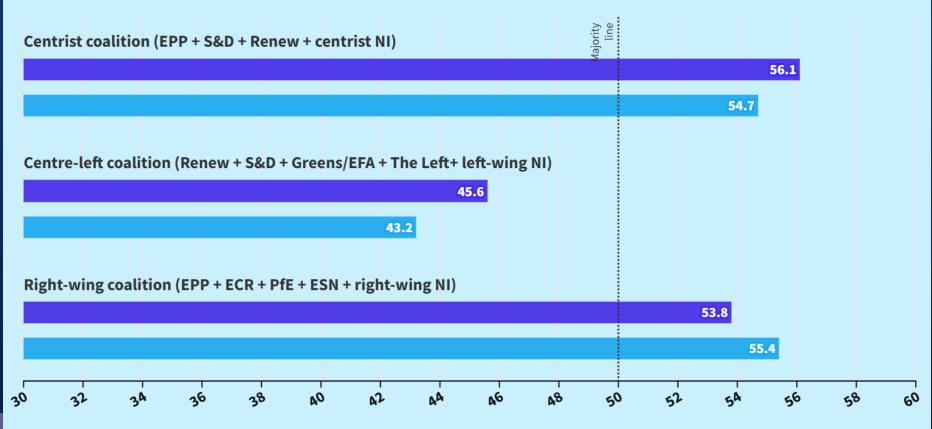


Like the US, the European electorate is shifting to the right

Projected seats by coalitions after the European Parliament elections in 2029



Current size Seats 2029



Based on aggregate opinion polls for national elections across all 27 EU countries (data from May 2025)

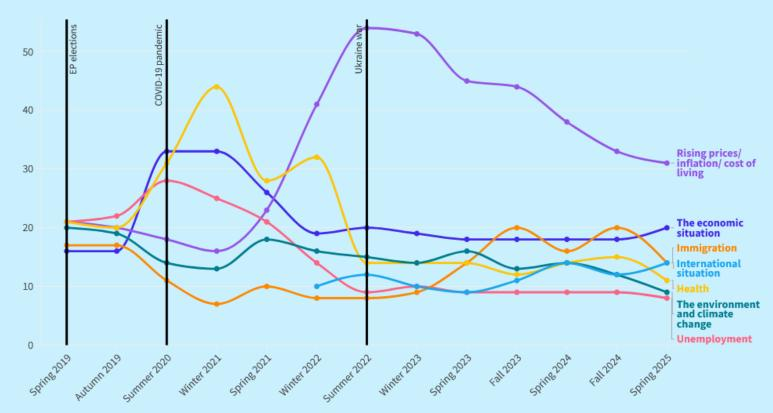


Why this shift keeps intensifying?



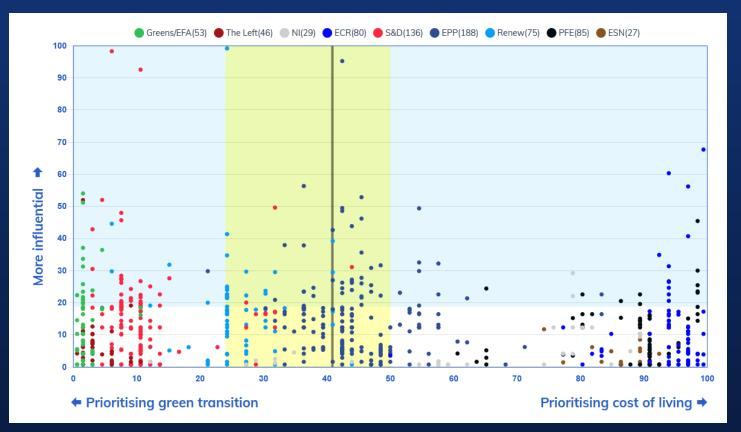
What do you think are the most important issues facing your country?

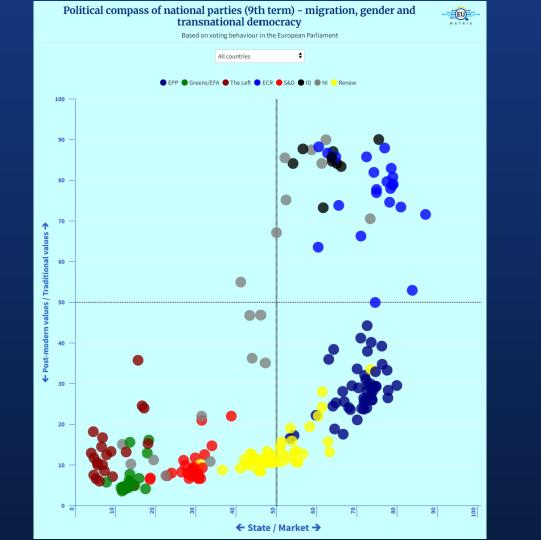
The economic situation Rising prices/ inflation/ cost of living Unemployment Internation Health The environment and climate change International situation



Source: Standard Eurobarometer 91-103

Positioning on climate vs immediate economic costs and prices









Governments are also increasingly shaky

Popularity among domestic audience of leaders from Europe (and allies)



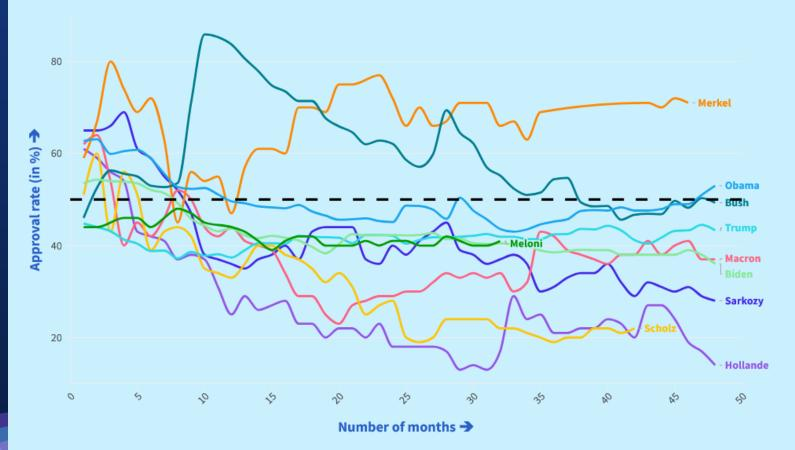
Net Approval (in %)



Data by Morning Consult (June 2025)

Leaders popularity during their first mandate (0 to 48 months)

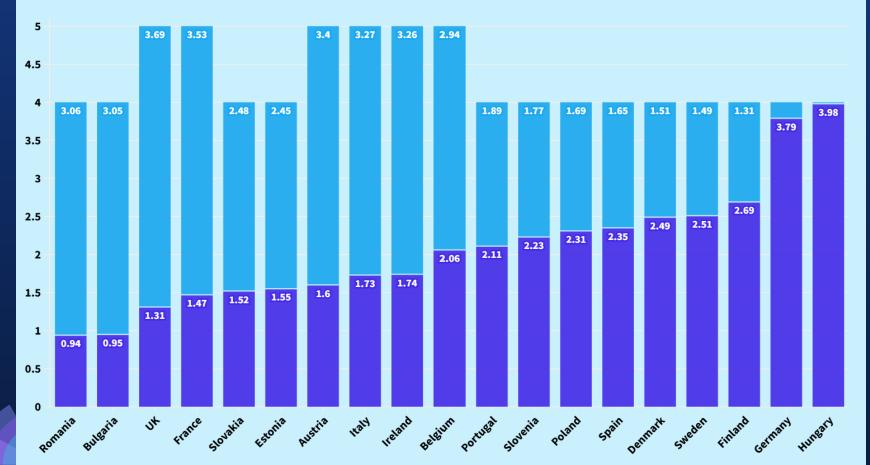
🛢 Sarkozy 🛢 Hollande 📕 Macron 📕 Merkel 📒 Scholz 🛢 Bush 🛑 Obama 📒 Trump 📒 Biden 🛢 Meloni



Governments across Europe are increasingly unstable



Average duration of governments in years (2015 - 2025) Time shortened from the expected length of the term (according to the country's Constitution)



Governments' Domestic Political Capital Index (May 2025)

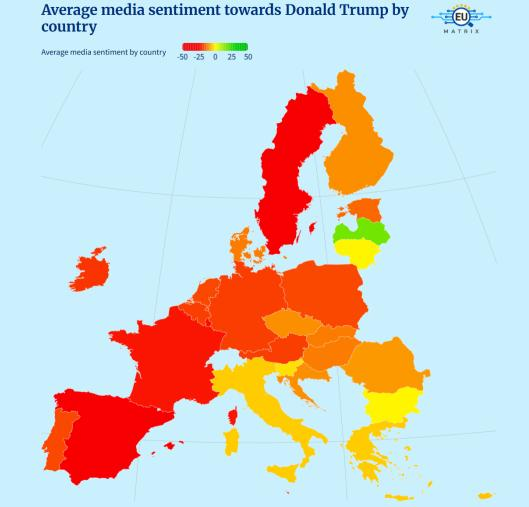


Based on political indicators such as: approval ratings, polling numbers, size of majorities, number of governing parties, among others



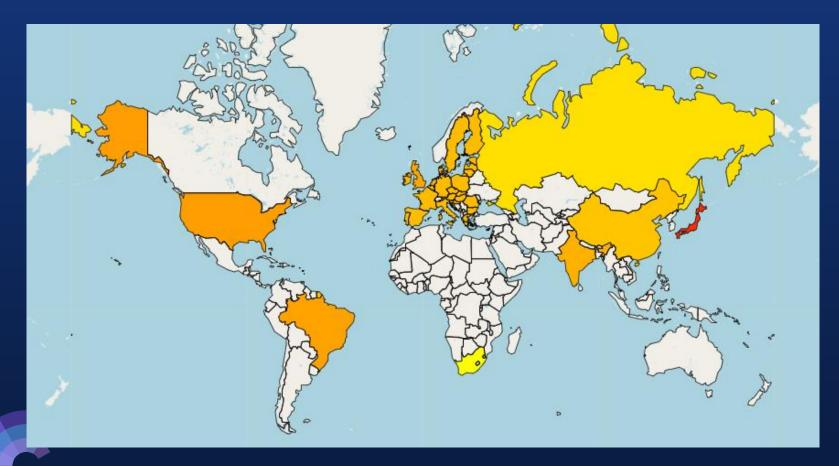


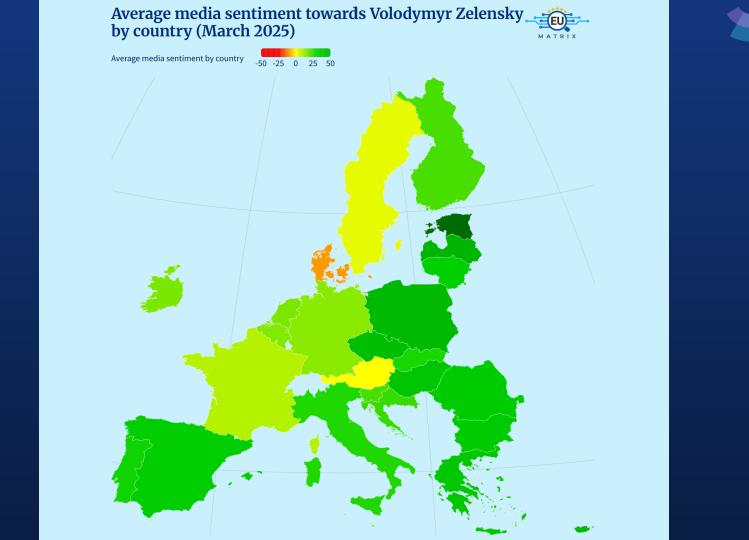
Global leadership



Note: 100= extremely positive sentiment towards Trump. -100 = extremely negative sentiment towards Trump. Source: Our research analysed over 10k mentions of Donald Trump, across 100 media sources

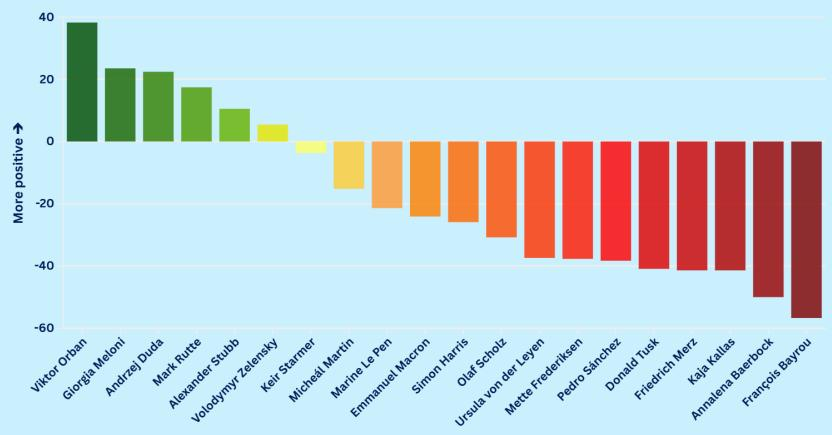
Average media sentiment towards Donald Trump- global



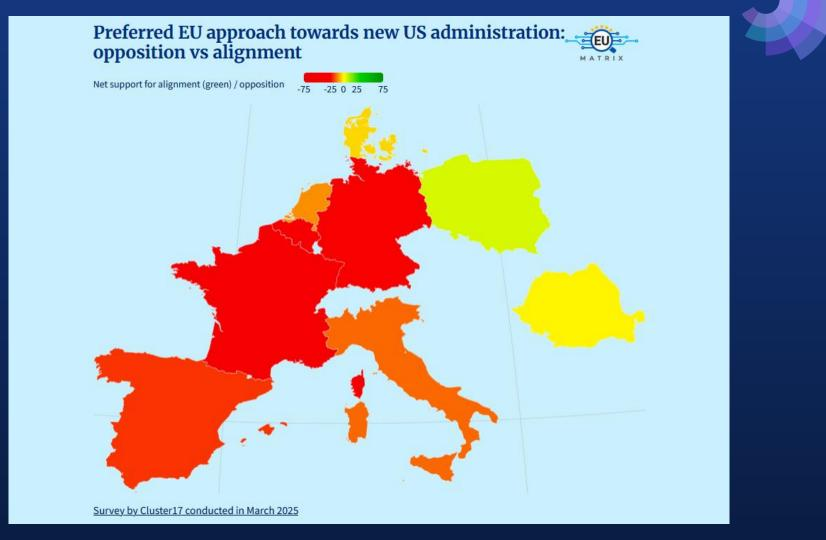


Leaders' sentiment towards Donald Trump

Based on EUmatrix analysis of media reporting between 1 March and 30 March 2025



Note: score of 100= extremely positive sentiment towards Trump. Score of -100 = extremely negative sentiment towards Trump. Source: Our research analysed over 10k mentions of Donald Trump, across 100 media sources





How the Al is transforming policymaking



How We Work: Core Principles

Preparation

Stakeholder input + expertise = strong groundwork

Speed

Outputs delivered within hour(s) from the event (*if preparatory work is completed*)

Accuracy

Quality of results = quality of input Stakeholder **review and supervision** remain crucial





How We Work: Core Principles / 2

Safety

We curate the input \rightarrow sources are **traceable.** Al logic is **transparent**, not a black box

💛 Ethics

Only **publicly available** data is used Collected under **legitimate interest** No **personal/confidential** data involved







ChatGPT can sometimes give incorrect, biased answers

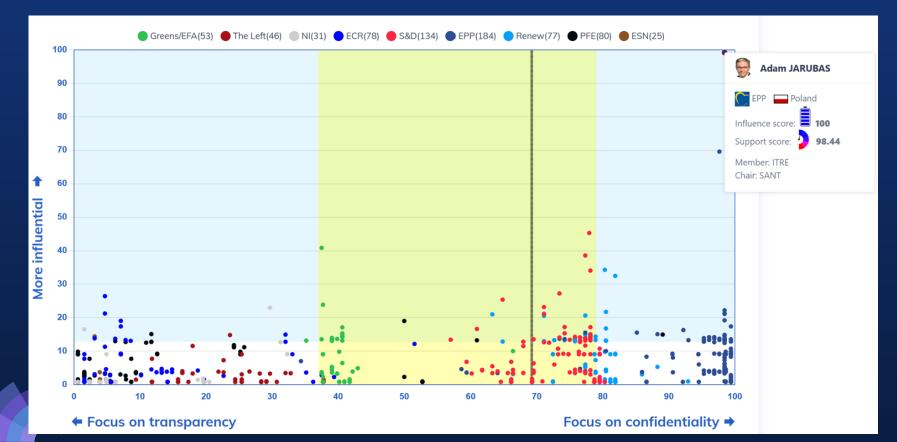
What is Adam Jarubas position on pharma transparency?

Adam Jarubas supports greater transparency in the pharmaceutical sector to ensure fair and easy access to medicines across the EU. He stresses that transparency is essential for making medicines affordable and accessible to patients.





MEP position on pharma transparency - and overall assessment in EU Matrix chart













Examples of reports generated with proprietary AI







For more analysis, get in touch with us at

team@eumatrix.eu.

